COMPASS

January 2023

Fort Lee Market Insights

Fort Lee

JANUARY 2023

UNDER CONTRACT

39 Total Properties



\$329K Median Price

-1%

-42%

Decrease From Jan 2022

-16% Decrease From Jan 2022

Decrease From Jan 2022

Total Properties

34

UNITS SOLD

-33% Decrease From Jan 2022

-28% -40% Decrease From Jan 2022

\$299K

Average

Price

Decrease From Jan 2022

\$188K

Median

Price

Property Statistics

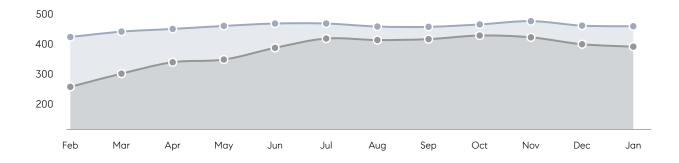
		Jan 2023	Jan 2022	% Change
Overall	AVERAGE DOM	74	97	-24%
	% OF ASKING PRICE	94%	94%	
	AVERAGE SOLD PRICE	\$299,074	\$416,598	-28.2%
	# OF CONTRACTS	39	67	-41.8%
	NEW LISTINGS	36	74	-51%
Houses	AVERAGE DOM	-	91	-
	% OF ASKING PRICE	-	95%	
	AVERAGE SOLD PRICE	-	\$976,188	-
	# OF CONTRACTS	2	9	-78%
	NEW LISTINGS	3	6	-50%
Condo/Co-op/TH	AVERAGE DOM	74	98	-24%
	% OF ASKING PRICE	94%	94%	
	AVERAGE SOLD PRICE	\$299,074	\$312,488	-4%
	# OF CONTRACTS	37	58	-36%
	NEW LISTINGS	33	68	-51%

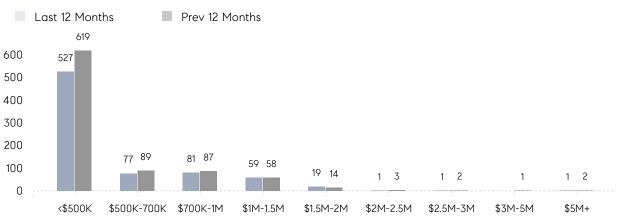
Fort Lee

JANUARY 2023

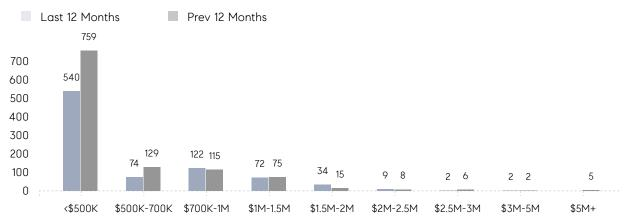
Monthly Inventory

Last 12 Months Prev 12 Months





Contracts By Price Range



Listings By Price Range

Sources: Garden State MLS, Hudson MLS, NJ MLS

COMPASS

 \sim \sim \sim \sim \sim / / / / / / / //// | | | | | / ------

Compass makes no representations or warranties, express or implied, with respect to future market conditions or prices of residential product at the time the subject property or any competitive property is complete and ready for occupancy or with respect to any report, study, finding, recommendation or other information provided by Compass herein. Moreover, no warranty, express or implied, is made or should be assumed regarding the accuracy, adequacy, completeness, legality, reliability, merchantability or fitness for a particular purpose of any information, in part or whole, contained herein. All material is presented with the understanding that Compass shall not be deemed to provide legal, accounting or other professional services. This is not intended to solicit the purchase or sale of any property. Any and all such warranties are hereby expressly disclaimed. Equal Housing Opportunity.

© Compass. All Rights Reserved. This information may not be copied, used or distributed without Compass' consent.